Accessing itslearning

MAY 2020

To access itslearning from home:

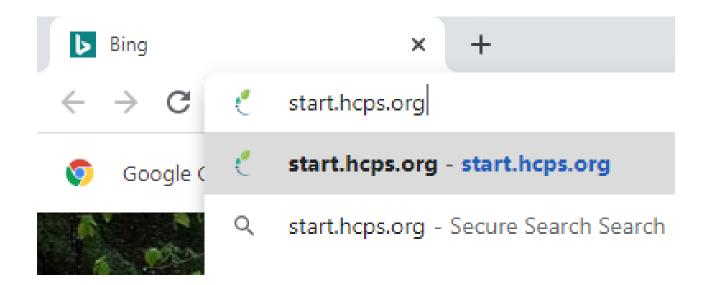
- 1. Open Google Chrome; you must use Chrome to access all itslearning features.
- 2. Go to start.hcps.org.
- 3. Click on the itslearning tile.

4. Log in using your username@student.hcps.org. Your username is usually your first name and last name with no space or punctuation in between (rachelanderson@student.hcps.org). If you and another person have the same name, your username may have a number at the end.


5. Your courses will appear on the screen. Click on the course you want to access.

Step 1: Open Google Chrome. If you do not have Chrome, search it online and install it on your device.





🐔 start.ho	:ps.org	× +								-	- ť	ð	\times
$\leftrightarrow \rightarrow 0$	C 🛈 Not secure	start.hcps.or	9							☆	U	θ	:
					PUBLIC	RD COUNTY							Î
	Google	8							Search				
	• Coronavirus (COVID-19 Info	rmation										
	HCPS Corona	virus Informa	tion Center					k on the earning					



9

C 🔒 sts.hcps.org/adfs/ls/?SAMLRequest=fZJPb8IwDMW%2FSpV7mzallCJaiQ1NQ2JaBd0Ou0whNSVSm3RxCnz8lb1%2F7DCOtvz8fn7yDEVTt3zeub1ew0cH6LzlliXvLJqAkCzxd2Us... 😭 📴 🤅



Sign in with your organizational account

someone@example.com

Password



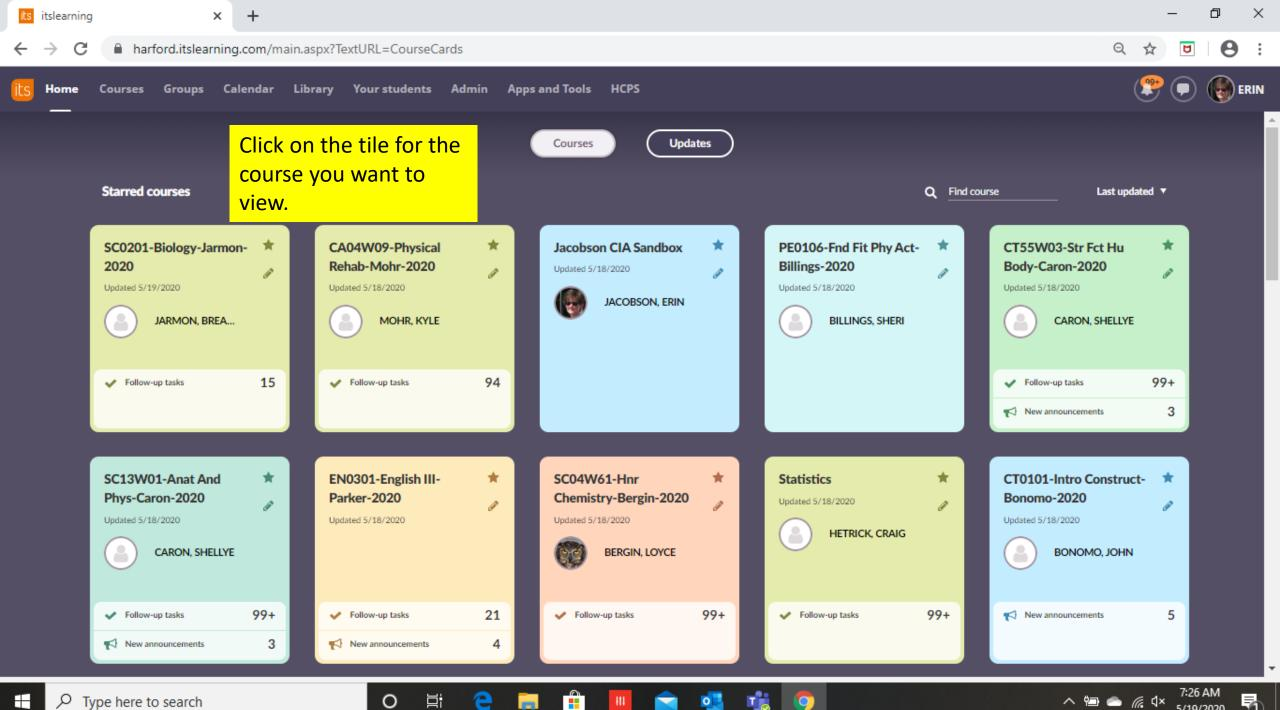
Log in with your

username@student.hcps.org. and password. If you cannot remember your password, click Can't access your account. If you are unable to reset your password, email erin.jacobson@hcps.org.

© 2013 Microsoft Can't access your account

0

迼



411

0

 \mathcal{P} Type here to search 0

7:26 AM 馰 5/19/2020

^ 🔄 🥌 🌈 ป×